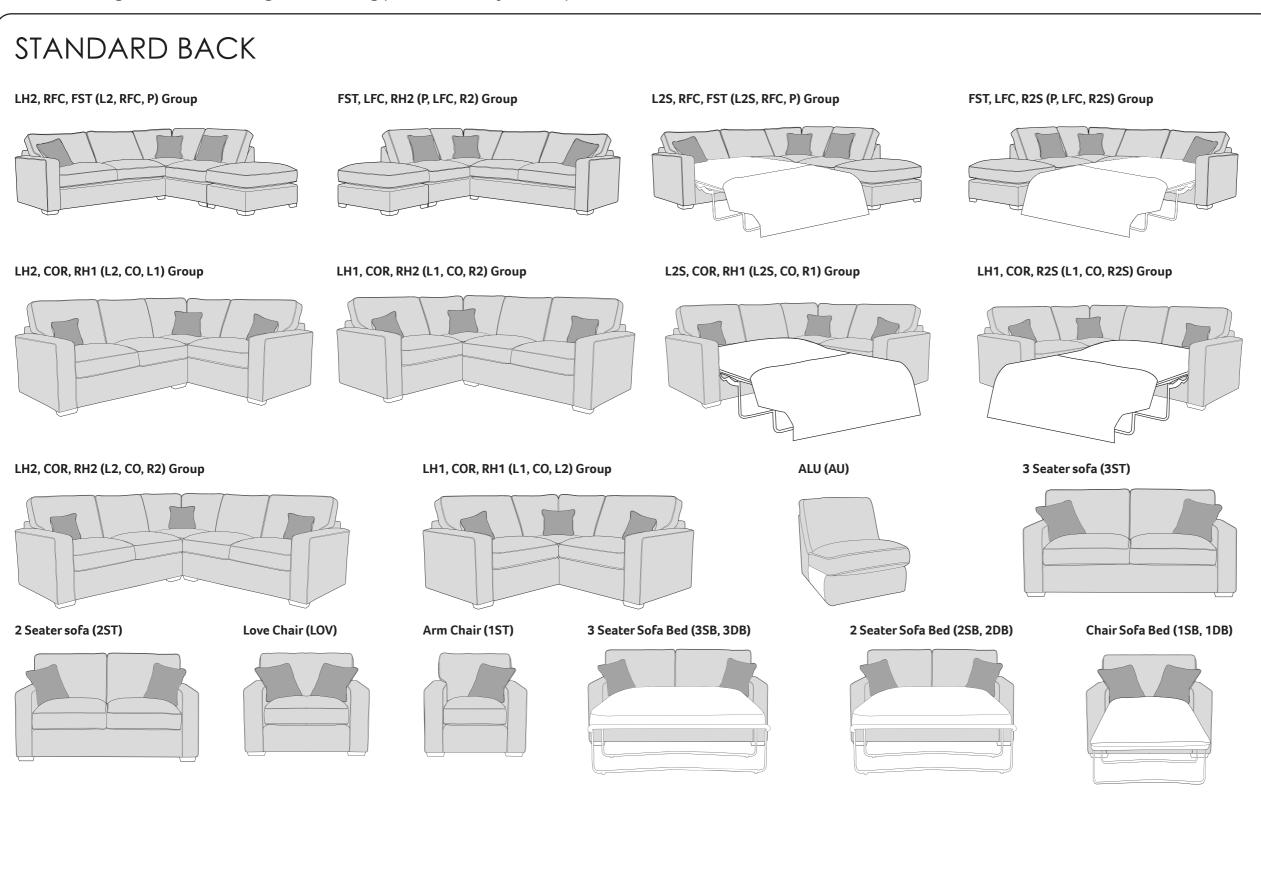


# Chicago Collection

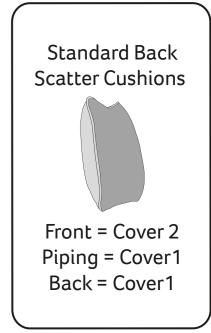


## CHICAGO COVER GUIDE - STANDARD BACK

Please use this guide when ordering the following pieces to clarify cover options.





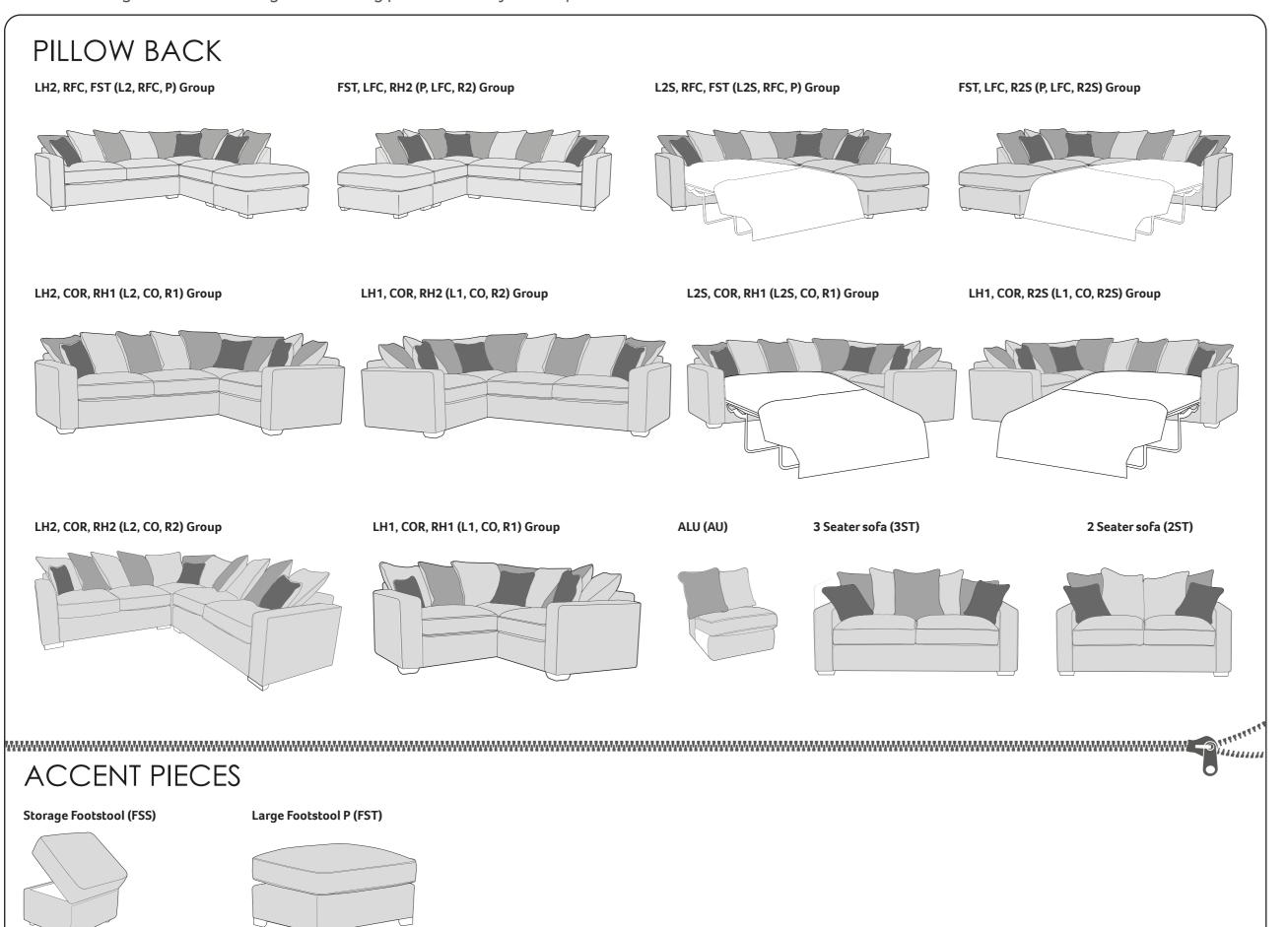


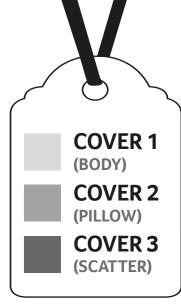




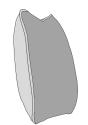
# CHICAGO COVER GUIDE - PILLOW BACK

Please use this guide when ordering the following pieces to clarify cover options.



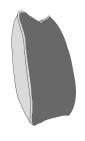






Front = Cover 2
Piping = Cover 1
Back = Cover 1

Pillow Back Scatter Cushions



Front = Cover 3
Piping = Cover 1
Back = Cover 1





# CHICAGO DIMENSIONS (CM)

AVAILABLE PIECES	HEIGHT 1	WIDTH 2	DEPTH 3	SEAT HEIGHT 4	SEAT DEPTH (STD) 5	SEAT DEPTH (PILLOW) 5	SEAT WIDTH 6	ACCESS DIAGONAL 7	WEIGHT (KG)	PILLOW BACK NO.	SCATTER CUSHION NO.
LH2, RFC, FST GROUP or RH2, LFC, FST GROUP	96	276	247	N/A	N/A	N/A	N/A	N/A	120	9 (5 pattern/4 plain)	3
L2S, RFC, FST GROUP or R2S, LFC, FST GROUP	96	247	247	N/A	N/A	N/A	N/A	N/A	128	9 (5 pattern/4 plain)	3
LH2, COR, RH1 or LH1, COR, RH2 GROUP	96	275	197	N/A	N/A	N/A	N/A	N/A	111	9 (5 pattern/4 plain)	3
L2S, COR, RH1 or R2S, COR, LH1 GROUP	96	247	197	N/A	N/A	N/A	N/A	N/A	109	9 (5 pattern/4 plain)	3
LH2, COR, RH2 GROUP	96	275	275	N/A	N/A	N/A	N/A	N/A	128	11 (5 pattern/6 plain)	3
LH1, COR, RH1 GROUP	96	197	197	N/A	N/A	N/A	N/A	N/A	94	7 (3 pattern/4 plain)	3
ALU - ARMLESS UNIT	96	80	98	55	55	58	80	120	21	2 (1 pattern/1 plain)	N/A
COR - CORNER UNIT	96	93	93	55	55	58	93	125	30	3 (2 pattern/1 plain)	1
LH1/RH1 - 1 SEAT ARM UNIT	96	104	98	55	55	58	80	138	32	2 (1 pattern/1 plain)	1
LH2/RH2 UNIT	96	182	98	55	55	58	162	205	49	4 (2 pattern/2 plain)	1
LFC/RFC UNIT	96	177	98	55	55	58	140	198	53	5 (3 pattern/2 plain)	2
L2S/R2S - BED ACTION	96	154	98	55	55	58	133	178	57	4 (2 pattern/2 plain)	1
3 SEATER SOFA (3ST)	96	198	98	55	55	58	160	217	56	5 (3 pattern/2 plain)	2
2 SEATER SOFA (2ST)	96	171	98	55	55	58	133	198	49	4 (2 pattern/2 plain)	2
LOVE CHAIR (LOV)	96	130	98	55	55	N/A	90	161	44	N/A	2
ARM CHAIR (1ST)	96	98	98	55	55	N/A	60	133	34.5	N/A	1
SOFA BEDS - STD BACK ONLY											
3S (140CM SOFA BED) STANDARD	96	188	98	55	55	N/A	149	208	82.5	N/A	2
2S (120CM SOFA BED) STANDARD	96	168	98	55	55	N/A	129	193	74.5	N/A	2
1S (80CM SOFA BED) STANDARD	96	130	98	55	55	N/A	90	161	64.5	N/A	2
3D (140CM SOFA BED) DELUXE	96	188	98	55	55	N/A	149	208	104	N/A	2
2D (120CM SOFA BED) DELUXE	96	168	98	55	55	N/A	129	193	95	N/A	2
1D (80CM SOFA BED) DELUXE	96	130	98	55	55	N/A	90	161	88	N/A	2
OPEN DEPTH OF SOFA BEDS 226CM				· · · · · · · · · · · · · · · · · · ·		I	1	1			1
ACCENT PIECES											
STORAGE FOOTSTOOL (F)	45	63	50	N/A	N/A	N/A	N/A	75	12.5	N/A	N/A
LARGE FOOTSTOOL (P)	55	98	73	56	55	58	N/A	115	18	N/A	N/A

- \* Hardwood & composite board frame.
- \* Dowelled, screwed, glued & stapled joinery.
- \* Chrome & Wood foot options.

- \* ExtraFlex high comfort seat cushions.
- \* Fibre filled backs for added comfort.
- \* Serpentine seat springs & silent wire.
- \* Elasticated back webbing.

## **SOFABEDS: 2 SLEEP OPTIONS**

#### **STANDARD ACTION & FOAM MATTRESS**

A three fold metal action with a sprung 'polyprop' base. Complemented by a high performance foam mattress. For occasional

Mattress Thickness: 6cm Mattress Length: 185cm

3 fold action is 140Kg total max occupancy weight



80cm chair bed:

1S (1SB)

Mattress Width:133cm

Mattress Width:113cm

Mattress Width:73cm

#### **DELUXE ACTION & SPRUNG MATTRESS**

A two fold metal action with beech slats. Complemented by a deluxe sprung mattress. For everyday use.

Mattress thickness: 11.5cm Mattress Length: 183cm

2 fold action is 160Kg total max occupancy weight

140cm sofa bed: 120cm sofa bed: 2D 3D (3DB) (2DB)

80cm chair bed:

Mattress Width:132cm

Mattress Width:114cm

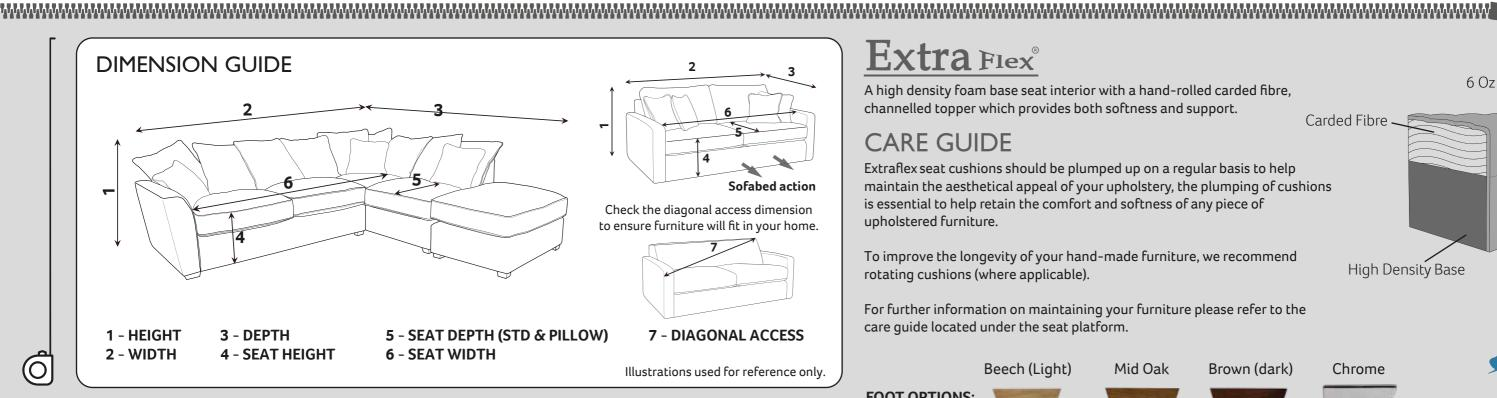
1D

(1DB)

6 Oz Fibre

Sofa beds available as standard back only

Carded Fibre



# Extra Flex®

A high density foam base seat interior with a hand-rolled carded fibre, channelled topper which provides both softness and support.

### **CARE GUIDE**

Extraflex seat cushions should be plumped up on a regular basis to help maintain the aesthetical appeal of your upholstery, the plumping of cushions is essential to help retain the comfort and softness of any piece of upholstered furniture.

To improve the longevity of your hand-made furniture, we recommend rotating cushions (where applicable).

For further information on maintaining your furniture please refer to the care guide located under the seat platform.

Beech (Light)

Mid Oak

Brown (dark)

Chrome



**FOOT OPTIONS:** 







High Density Base